This document P/N 35010503

## **INSTRUCTIONS JEM K1 HAZER FLYING KIT**

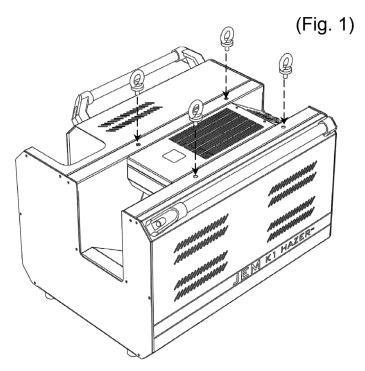
## **Contents:**

4x M8 Eye Bolt



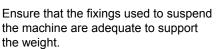
## **Instructions:**

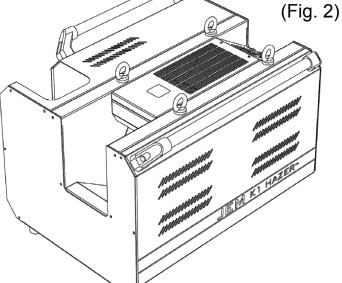
Remove the eye bolts from the packaging. Screw the eye bolts in to the four threaded holes on top of the machine (Fig. 1). Orientate them into the correct position (Fig. 2).



## **WARNING!** Do not suspend the machine overhead.

the machine are adequate to support







Olof Palmes Alle 18 DK-8200 Aarhus N Phone +45 87 40 00 00 Fax +45 87 40 00 10 Internet www.martin.dk